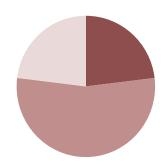
### Admissions

	Male	Female	Total			
New Commitment (State)	12	0	12			
Court order committing Youth to a juveni	Court order committing Youth to a juvenile correctional facility					
Change of Placement	1	0	1			
Youth returning to a facility without a new commitment						
DJC Sanction/Hold	7	1	8			
County Sanction/Hold	6	0	6			
Direct County Referral	2	0	2			
Transfer from DAI	3	0	3			
Total	31	1	32			

# New Commitments by County and Type





New commitments in October were from the following counties: Dane, Kenosha, Marinette, Milwaukee, and Racine.

## Releases

	Male	Female	Total
Transfer to Type 2	7	3	10
Expiration of Commitment	3	0	3
Release from a County Sanction/Hold	5	0	5
Release to County Supervision	4	0	4
Release to DAI	4	1	5
Total	23	4	27

## Age

	15 and Younger	16	17	18	Over 18
Facility	18.8%	28.8%	41.8%	5.3%	5.3%
Male	17.6%	28.1%	43.8%	5.9%	4.6%
Female	29.4%	35.3%	23.5%	0.0%	11.8%
Community	2.4%	7.1%	12.6%	24.4%	53.5%
Male	1.7%	6.8%	11.8%	24.6%	55.1%
Female	11.1%	11.1%	22.2%	22.2%	33.4%

#### Race

	Asian/ Pacific		North American		
	Islander	Black	Indian	White	Unknown
Facility	0.0%	72.4%	3.5%	22.9%	1.2%
Male	0.0%	73.9%	1.9%	22.9%	1.3%
Female	0.0%	58.8%	17.7%	23.5%	0.0%
Community	0.8%	48.8%	3.2%	43.3%	3.9%
Male	0.9%	50.0%	3.4%	41.5%	4.2%
Female	0.0%	33.3%	0.0%	66.7%	0.0%

### Mental Health

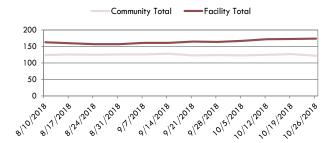
94% of Female Youth at Copper Lake have a mental health condition\*. Of the total female population, 83% have a serious condition.

81% of Male Youth at Lincoln Hills have a mental health condition\*. Of the total male population, 29% have a serious condition.

\*e.g. personality disorder, severe depression

## **Population Trends**

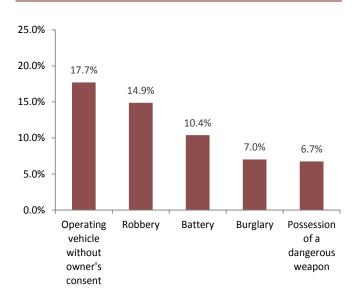
#### **Youth Under DJC Supervision**



Community numbers include only those youth supervised by DJC upon release.

Facility numbers include both long term (commitments) and short term (sanctions & detention) placements at CLS, LHS, Grow, and MJTC.

# Prominent Offenses for Youth in a Facility



## Youth by County of Commitment (as of 10/31/2018)

County	CLS	LHS	Total
Brown	0	8	8
Dane	2	9	11
Kenosha	1	6	7
Lincoln	1	0	1
Manitowoc	0	2	2
Marinette	0	2	2
Milwaukee	7	<i>7</i> 1	78
Oconto	1	0	1
Onieda	0	1	1
Outagamie	0	2	2
Ozaukee	1	0	1
Portage	1	2	3
Price	0	1	1
Racine	1	10	11
Shawano	2	0	2
Sheboygan	0	2	2
Walworth	0	1	1
Waukesha	1	2	3
Total	18	119	137

To select one county of commitment for the youth, a hierarchy of commitment types was developed:

Adult Prison, Serious Juvenile Offense, Juvenile, Tribal, Other State, and Adult Probation

## **Grow Academy Sales**

The Grow Academy is a residential correctional program consisting of an agriculturally based educational curriculum, community partnerships and cognitive behavioral treatment.

2017-18 Grow Sales				
October-December 2017	\$1,792.28			
January-March 2018	\$1,165.25			
April-June 2018	\$2,228.80			
July-September 2018	\$3,138.25			

Education at CLS/LHS July 2017 – June 2018

High School Achievements	LHS	CLS	Total
Credits Earned	248.75	38.5	287.25
Diplomas Awarded	1	1	2
Equivalency Diplomas Awarded	26	1	27

Division of Juvenile Corrections



# Corrections at a Glance

**October 2018** 

#### For further information, contact:

Wisconsin Department of Corrections 3099 East Washington Avenue Post Office Box 8930 Madison, Wisconsin 53708-8930 Phone: (608) 240-5900

Phone: (608) 240-5900 Fax: (608) 240-3371

Brochure available online at: www.doc.wi.gov/Pages/DataResearch/DataAndReports We Believe In YOU!

Youth

Our organization

Uniting families and communities

DJC: Building hope to develop healthy youth, caring professionals, strong families, and safe communities.