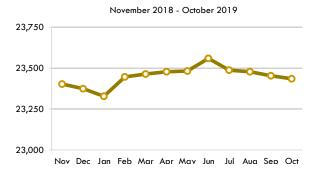
End of Month Inmate Population*

November 2019

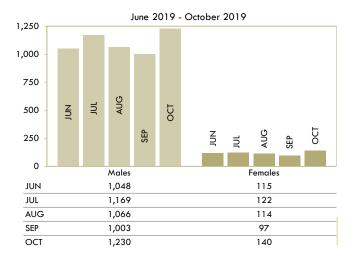
Facility	Population
Maximum Security	
Columbia CI	825
Dodge Cl	1,675
Green Bay Cl	1,054
Taycheedah CI	914
Waupun CI	1,264
Wisconsin Secure Program Facility	487
Wisconsin Resource Center	368
Medium Security	
Fox Lake CI	1,358
Jackson Cl	988
Kettle Moraine CI	1,187
Milwaukee Secure Detention Facility	456
New Lisbon CI	1,043
Oshkosh Cl	2,042
Prairie du Chien Cl	520
Racine CI	1,666
Racine Youthful Offender CF	460
Redgranite CI	1,012
Stanley Cl	1,587
Minimum Security	
Chippewa Valley CTF	481
Oakhill Cl	761
Sturtevant Transitional Facility	148
Correctional Centers male (14)	2,052
Correctional Centers female (2)	554
Contract Beds	533
Grand Total	23,435
Total Males	21,933
Total Females	1,502

Monthly Inmate Population Trend

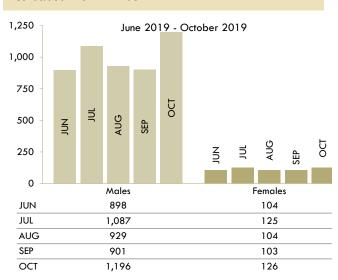


^{*}As of the last Friday of each month

Admissions to Prison



Releases from Prison



Total Releases	1,322
Mandatory Release/Extended Supervision	60%
Released from DCC Hold	23%
Released from ATR	11%
Discharged from Sentence	2%
Paroled	2%

Age

	Males	Females
Oldest Inmate	95	80
Youngest Inmate	16	18
Average Age	38.7	37.0
Category		
19 and younger	285	13
20-29	5 , 607	400
30-39	6,980	579
40-49	4 , 573	287
50-59	2,947	172
60-69	1,246	43
70 and older	311	10

Race and Ethnicity

	Males	Females
White	51%	69%
Black	43%	22%
American Indian/Alaskan Native	4%	8%
Asian or Pacific Islander	1%	1%
Ethnicity		
Hispanic or Latino	8%	3%

Highest Grade Completed

	Males	Females
< 9th Grade	4%	3%
9th - 12th Grade no HSED	26%	22%
HSED/GED	46%	44%
Some Grad or Voc.	18%	23%
Associates, Bachelors, Masters, or PhD.	5%	7%
Unknown	1%	1%

Mental Health

38% of Male inmates have a mental health condition.

Of these, 7% have a serious condition.*

86% of Female inmates have a mental health condition.

Of these, 31% have a serious condition.*

*e.g. bipolar disorder, schizophrenia, personality disorder, severe depression

Education

	Awards
HSED	35
GED	15
Total	50

Inmate Programs and Activities

Adult Basic Education	Pre-Release
Anger Management	Recreation
Career Technical Education	Reentry Initiatives
Cognitive Behavioral Programs	Religious Programs
Community Service	Sex Offender Treatment
Domestic Violence	Substance Use Disorder
Parenting	Work Programs

Cost per Inmate

July 1, 2018 - June 30, 2019

	Daily	One Year
Males	\$90	\$32,767
Females	\$103	\$37,743
Facilities by Security Level	Daily	One Year
Facilities by Security Level	Daily \$110	One Year \$40,175
, ,	•	

Division of Adult Institutions



Corrections at a Glance

October 2019

For further information, contact:

Wisconsin Department of Corrections 3099 East Washington Avenue Post Office Box 7925 Madison, Wisconsin 53707-7925

Phone: (608) 240-5104 Fax: (608) 240-3310 https://doc.wi.gov The Division of Adult Institutions protects the public through secure and humane treatment of inmates committed to its custody and affords inmates the opportunity to gain skills and insight into their criminal behavior that are needed to support a crime-free life upon release to the community.

State of Wisconsin Department of Corrections