Admissions

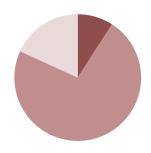
	Male	Female	Total	
New Commitment (State)	15	0	15	
Court order committing Youth to a juvenile correctional facility				
DJC Sanction/Hold	4	3	7	
Transfer from DAI	0	0	0	
County Sanction/Hold	2	2	4	
Direct County Referral	1	0	1	
Total	22	5	27	

Age

	15 and				
	Younger	16	17	18	Over 18
Facility	22.0%	26.5%	39.7%	6.3%	5.5%
Male	21.9%	25.6%	39.2%	7.1%	6.2%
Female	22.5%	33.4%	44.1%	0.0%	0.0%
Community	1.2%	4.6%	13.8%	18.6%	61.8%
Male	1.3%	3.9%	11.5%	18.1%	65.2%
Female	0.0%	11.3%	33.7%	23.0%	32.0%

New Commitments by County and Type

■ Adult 7% ■ Juvenile 53% ■ SJO 13%



New commitments in October were from the following counties: Dane, Douglas, Kenosha, Marathon, Milwaukee, Racine

Releases

	Male	Female	Total
Transfer to Type 2	7	2	9
Expiration of Commitment	2	0	2
Release from a County Sanction/Hold	3	1	4
Release to County Supervision	6	0	6
Release to DAI	5	0	5
Release to Interstate Compact	1	0	1
Total	24	3	27

Race

	Asian/ Pacific		North American		
	Islander	Black	Indian	White	Unknown
Facility	1.9%	62.2%	4.5%	31.4%	0.0%
Male	2.1%	65.9%	3.7%	28.3%	0.0%
Female	0.0%	33.3%	11.2%	55.5%	0.0%
Community	0.0%	53.5%	1.1%	40.7%	4.7%
Male	0.0%	53.4%	1.2%	41.5%	3.9%
Female	0.0%	54.8%	0.0%	33.7%	11.5%

Mental Health

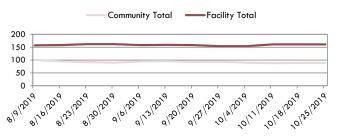
94% of Female Youth at Copper Lake have a mental health condition*. Of the total female population, 89% have a serious condition.

69% of Male Youth at Lincoln Hills have a mental health condition*. Of the total male population, 22% have a serious condition.

*e.g. personality disorder, severe depression

Population Trends

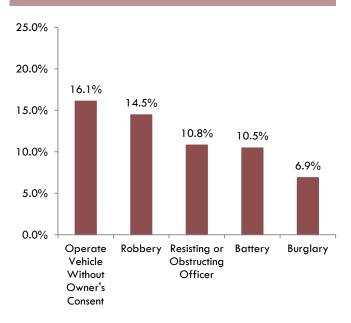
Youth Under DJC Supervision



Community numbers include only those youth supervised by DJC upon release.

Facility numbers include both long term (commitments) and short term (sanctions & detention) placements at CLS, LHS, Grow, and MJTC.

Prominent Offenses for Youth in a Facility



Youth by County of Commitment (as of 10/31/2019)

County	CLS	LHS	Total
Adams	0	1	1
Brown	0	7	7
Dane	1	12	13
Douglas	1	1	2
Forest	1	0	1
Kenosha	0	10	10
Langlade	1	0	1
Manitowoc	0	1	1
Marathon	1	2	3
Marinette	1	1	2
Menominee	0	1	1
Milwaukee	4	58	62
Oconto	0	1	1
Oneida	1	1	2
Outagamie	1	1	2
Ozaukee	1	1	2
Portage	1	4	5
Racine	0	3	3
Rock	0	2	2
Sheboygan	1	2	3
St. Croix	1	0	1
Waukesha	1	2	3
Wood	0	1	1
Total	1 <i>7</i>	112	129

To select one county of commitment for the youth, a hierarchy of commitment types were developed:

Adult Prison, Serious Juvenile Offense, Juvenile, Tribal, Other State, and Adult Probation

Grow Academy Sales

The Grow Academy is a residential correctional program consisting of an agriculturally based educational curriculum, community partnerships and cognitive behavioral treatment.

Grow Sales				
October-December 2018	\$1,586.50			
January-March 2019	\$1,212.00			
April-June 2019	\$2,294.74			
July-September 2019	\$2,447.35			

Division of Juvenile Corrections

Education at CLS/LHS July 2018 – June 2019

High School Achievements	LHS	CLS	Total
Credits Earned	467	57	524
Diplomas Awarded	2	0	2
Equivalency Diplomas Awarded	24	2	26



Corrections at a Glance

October 2019

For further information, contact:

Wisconsin Department of Corrections 3099 East Washington Avenue Post Office Box 8930 Madison, Wisconsin 53708-8930 Phases (40,8) 240, 5000

Phone: (608) 240-5900 Fax: (608) 240-3371

Brochure available online at: www.doc.wi.gov/Pages/DataResearch/DataAndReports We Believe In YOU!

Youth

Our organization

Uniting families and communities

DJC: Building hope to develop healthy youth, caring professionals, strong families, and safe communities.