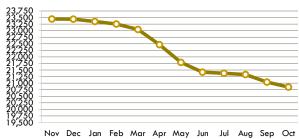
End of Month Persons in our Care Population*

October 2020

Facility	Population
Maximum Security	
Columbia CI	747
Dodge CI	1,598
Green Bay Cl	1,006
Taycheedah CI	841
Waupun Cl	1,160
Wisconsin Secure Program Facility	457
Wisconsin Resource Center	348
Medium Security	
Fox Lake CI	1,282
Jackson CI	900
Kettle Moraine CI	1,064
Milwaukee Secure Detention Facility	375
New Lisbon CI	1,01 <i>7</i>
Oshkosh CI	1,904
Prairie du Chien Cl	488
Racine CI	1,594
Racine Youthful Offender CF	362
Redgranite CI	979
Stanley CI	1,469
Minimum Security	
Chippewa Valley CTF	386
Oakhill CI	668
Sturtevant Transitional Facility	100
Correctional Centers male (14)	1,306
Correctional Centers female (2)	414
Contract Beds	382
Grand Total	20,847
Total Males	19,550
Total Females	1,297

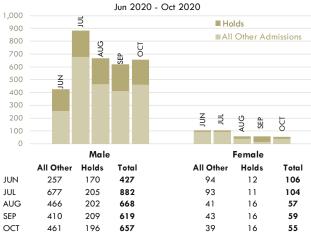
Monthly Persons in our Care Population Trend

Nov 2019 - Oct 2020



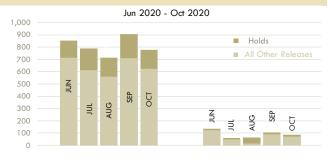
^{*}As of the last Friday of each month

Admissions to Prison



In response to the COVID-19 health crisis, regular admissions were suspended March 23rd with admissions resuming on June 1st. Any non-hold admissions during this time started as holds and then were updated to reflect a revocation admission.

Releases from Prison



	Male			F	emale	
	All Other	Holds	Total	All Other	Holds	Total
JUN	716	136	852	123	13	136
JUL	613	178	<i>7</i> 91	50	11	61
AUG	562	152	714	50	14	64
SEP	709	197	906	90	1 <i>7</i>	107
OCT	624	156	780	73	14	87

Total Releases	867
Mandatory Release/Extended Supervision	72%
Released from DCC Hold	20%
Released from ATR	0%
Discharged from Sentence	3%
Paroled	4%

Age

	Males	Females
Oldest Person in our Care	96	77
Youngest Person in our Care	18	18
Average Age	39	37
Category		
19 and younger	164	5
20-29	4,593	320
30-39	6,261	502
40-49	4,286	260
50-59	2,742	154
60-69	1,210	48
70 and older	309	8

Race and Ethnicity

	Males	Females
White	51%	68%
Black	44%	23%
American Indian/Alaskan Native	4%	8%
Asian or Pacific Islander	1%	1%
Ethnicity		
Hispanic or Latino	9%	5%

Highest Grade Completed

	Males	Females
< 9th Grade	4%	4%
9th - 12th Grade no HSED	25%	24%
HSED/GED	47%	40%
Some Grad or Voc.	18%	24%
Associates, Bachelors, Masters, or PhD.	6%	7%
Unknown	1%	1%

Mental Health

39% of Male Persons in our Care have a mental health condition.

Of these, 7% have a serious condition.*

89% of Female Persons in our Care have a mental health condition $Of \ these, 35\% \ have \ a \ serious \ condition.*$

*e.g. bipolar disorder, schizophrenia, personality disorder, severe depression

Education

	Awards
HSED	12
GED	8
Total	20

Programs and Activities

Adult Basic Education	Pre-Release
Anger Management	Recreation
Career Technical Education	Reentry Initiatives
Cognitive Behavioral Programs	Religious Programs
Community Service	Sex Offender Treatment
Domestic Violence	Substance Use Disorder
Parenting	Work Programs

Cost per Person

July 1, 2019 - June 30, 2020

	Daily	One Year
Males	\$98	\$35,735
Females	\$113	\$41,121
Facilities by Security Level	Daily	One Year
Facilities by Security Level Maximum	Daily \$122	One Year \$44,716

Division of Adult Institutions



Corrections at a Glance

October 2020

For further information, contact:

Wisconsin Department of Corrections 3099 East Washington Avenue Post Office Box 7925 Madison, Wisconsin 53707-7925

Phone: (608) 240-5104 Fax: (608) 240-3310 https://doc.wi.gov The Division of Adult Institutions protects the public through secure and humane treatment of Persons in Our Cares committed to its custody and affords Persons in Our Cares the opportunity to gain skills and insight into their criminal behavior that are needed to support a crime-free life upon release to the community.

State of Wisconsin

Department of Corrections