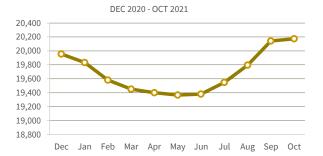
#### **END OF MONTH PRISON POPULATION\***

# **OCTOBER 2021**

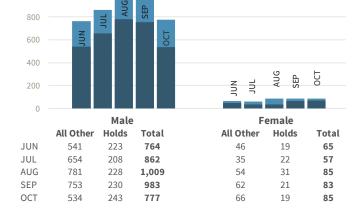
| Facility                            | Population |
|-------------------------------------|------------|
| Maximum Security                    |            |
| Columbia CI                         | 644        |
| Dodge CI                            | 1,530      |
| Green Bay Cl                        | 925        |
| Taycheedah CI                       | 776        |
| Waupun Cl                           | 972        |
| Wisconsin Secure Program Facility   | 349        |
| Wisconsin Resource Center           | 366        |
| Medium Security                     |            |
| Fox Lake CI                         | 1,202      |
| Jackson CI                          | 946        |
| Kettle Moraine CI                   | 1,066      |
| Milwaukee Secure Detention Facility | 253        |
| New Lisbon Cl                       | 998        |
| Oshkosh Cl                          | 1,985      |
| Racine Cl                           | 1,555      |
| Racine Youthful Offender CF         | 303        |
| Redgranite CI                       | 918        |
| Stanley CI                          | 1,516      |
| Minimum Security                    |            |
| Chippewa Valley CTF                 | 423        |
| Oakhill CI                          | 685        |
| Prairie du Chien Cl                 | 471        |
| Sturtevant Transitional Facility    | 143        |
| Correctional Centers male (14)      | 1,671      |
| Correctional Centers female (2)     | 406        |
| Contract Beds                       | 72         |
| Grand Total                         | 20,175     |
| Total Males                         | 18,958     |
| Total Females                       | 1,217      |

# MONTHLY PRISON POPULATION TREND

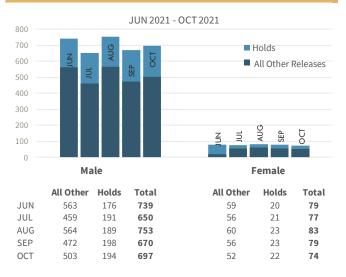


\*As of the last Friday of each month





## **RELEASES FROM PRISON**



| TOTAL RELEASES                         | 771 |       |
|--|-----|-------|
| Mandatory Release/Extended Supervision | 499 | 64.7% |
| Released from DCC Hold                 | 216 | 28.0% |
| Released from ATR                      | 8   | 1.0%  |
| Discharged from Sentence               | 26  | 3.4%  |
| Paroled                                | 19  | 2.5%  |
| Other                                  | 3   | 0.4%  |

|                             | Males | Females |
|-----------------------------|-------|---------|
| Oldest Person in our Care   | 97    | 78      |
| Youngest Person in our Care | 18    | 18      |
| Average Age                 | 40    | 38      |
| Category                    |       |         |
| 19 and younger              | 120   | 4       |
| 20-29                       | 4,160 | 292     |
| 30-39                       | 6,031 | 454     |
| 40-49                       | 4,209 | 256     |
| 50-59                       | 2,848 | 160     |
| 60-69                       | 1,252 | 39      |
| 70 and older                | 336   | 12      |

#### RACE AND ETHNICITY

|                                | Males | Females |
|--------------------------------|-------|---------|
| White                          | 51%   | 71%     |
| Black                          | 43%   | 19%     |
| American Indian/Alaskan Native | 5%    | 8%      |
| Asian or Pacific Islander      | 1%    | 1%      |
|                                |       |         |
| Ethnicity                      |       |         |
| Hispanic or Latino             | 10%   | 6%      |

### HIGHEST GRADE COMPLETED

|   | Males | Females |
|---|-------|---------|
| < 9th Grade                             | 3%    | 3%      |
| 9th - 12th Grade no HSED                | 25%   | 23%     |
| HSED/GED                                | 47%   | 40%     |
| Some Grad or Voc.                       | 18%   | 26%     |
| Associates, Bachelors, Masters, or PhD. | 6%    | 7%      |
| Unknown                                 | 1%    | 1%      |

#### MENTAL HEALTH

40% of Male Persons in our Care have a mental health condition. Of these, 7% have a serious condition.\*

91% of Female Persons in our Care have a mental health condition. Of these, 38% have a serious condition.\*

\*e.g. bipolar disorder, schizophrenia, personality disorder, severe depression

## EDUCATION

|       | Awards |
|-------|--------|
| HSED  | 8      |
| GED   | 16     |
| Total | 24     |

## **PROGRAMS AND ACTIVITIES**

| Adult Basic Education         | Pre-Release                |
|-------------------------------|----------------------------|
| Anger Management              | Recreation                 |
| Career Technical Education    | <b>Reentry Initiatives</b> |
| Cognitive Behavioral Programs | <b>Religious Programs</b>  |
| Community Service             | Sex Offender Treatment     |
| Domestic Violence             | Substance Use Disorder     |
| Parenting                     | Work Programs              |

### **COST PER PERSON**

#### July 1, 2020 - June 30, 2021

|   | Daily                 | One Year                    |
|---|-----------------------|-----------------------------|
| Males                                   | \$120                 | \$43,680                    |
| Females                                 | \$136                 | \$49,515                    |
|   |                       |                             |
|   |                       |                             |
| Facilities by Security Level            | Daily                 | One Year                    |
| Facilities by Security Level<br>Maximum | <b>Daily</b><br>\$136 | <b>One Year</b><br>\$49,762 |
|   |                       |                             |



# DIVISION OF ADULT INSTITUTIONS

# **CORRECTIONS AT A GLANCE**

## OCTOBER 2021

#### For further information, contact:

Wisconsin Department of Corrections 3099 East Washington Avenue Post Office Box 7925 Madison, Wisconsin 53707-7925

Phone: (608) 240-5104 Fax: (608) 240-3310 https://doc.wi.gov The Division of Adult Institutions protects the public through secure and humane treatment of Persons in Our Cares committed to its custody and affords Persons in Our Cares the opportunity to gain skills and insight into their criminal behavior that are needed to support a crime-free life upon release to the community.