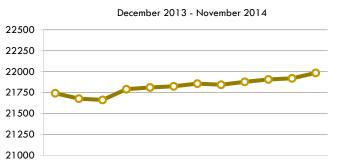
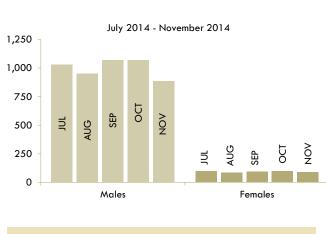
End of Month Inmate Population

| November 2014 | |
|-------------------------------------|------------|
| Facility | Population |
| Maximum Security | |
| Columbia Cl | 833 |
| Dodge Cl* | 1,624 |
| Green Bay Cl | 1,087 |
| Taycheedah Cl | 791 |
| Waupun Cl | 1,240 |
| Wisconsin Secure Program Facility | 452 |
| Medium Security | |
| Fox Lake Cl | 1,332 |
| Jackson Cl | 961 |
| Kettle Moraine Cl | 1,178 |
| Milwaukee Secure Detention Facility | 404 |
| New Lisbon Cl | 1,012 |
| Oshkosh Cl | 2,040 |
| Prairie Du Chien Cl | 515 |
| Racine Cl | 1,578 |
| Racine Youthful Offender | 448 |
| Redgranite Cl | 1,024 |
| Stanley Cl | 1,460 |
| Wisconsin Resource Center | 357 |
| Minimum Security | |
| Chippewa Valley CTF | 476 |
| Oakhill Cl | 671 |
| Strutevant Transitional Facility | 148 |
| Correctional Centers male (14) | 1,840 |
| Correctional Centers female (3) | 479 |
| Contract Beds | 34 |
| Total Males | 20,675 |
| Total Females | 1,309 |
| Grand Total | 21,984 |
| | |

Monthly Inmate Population Trend



Admissions to Prison

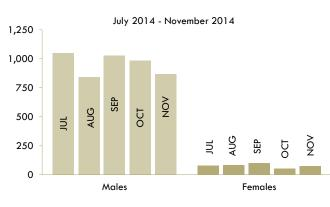


Admissions by Type

November 2014

| DCC Hold | 35% |
|-----------------------------|-----|
| Revocation, No New Sentence | 9% |
| New Sentence, No Revocation | 23% |
| Revocation, New Sentence | 26% |
| Alternative to Revocation | 7% |
| Other | 1% |

Releases from Prison



Age

| | | Male | es Fen | nales |
|--------------|--------|------|--------|-------|
| Oldest lı | nmate | 97 | · | 78 |
| Youngest | Inmate | 15 | | 17 |
| Average | e Age | 37.6 | 64 37 | 7.01 |
| 0% | 10% | 20% | 30% | 40% |
| 19 and under | | | | |
| 20-29 | | | | |
| 30-39 | | | | |

Race and Ethnicity

40-49

50-59 60-69

70 and above

| | Males | Females |
|--------------------------------|-------|---------|
| White | 54% | 70% |
| Black | 42% | 24% |
| American Indian/Alaskan Native | 3% | 6% |
| Asian or Pacific Islander | 1% | 1% |
| Ethnicity | | |
| Hispanic or Latino | 10% | 3% |

Mental Health

33% of Male inmates have a mental health condition. Of these $$8\%\ have a\ serious\ condition^*$

76% of Female inmates have a mental health condition. Of these 27% have a serious condition*

*e.g. bipolar disorder, schizophrenia, personality disorder, severe depression

Dec Jan Feb Mar Apr May Jun Jul Aug Sep Oct Nov

Inmate Programs and Activities

| Anger Management | Pre-Release |
|------------------------|------------------------|
| AODA | Recreation |
| Cognitive Intervention | Religious Programs |
| Community Service | Reentry Initiatives |
| Domestic Violence | Sex Offender Treatment |
| Parenting | Work Programs |

70% of inmates have alcohol or drug abuse (AODA) treatment needs

Education Programs

| HSED/GED | English as a Second Language |
|------------------------------|------------------------------|
| Career & Technical Education | Special Education |
| Correspondence Courses | Title 1 |

Education Enrollment

| | Current Enrollment |
|--------------------------------|--------------------|
| Academic | 1,883 |
| Career and Technical Education | 538 |
| Total | 2,421 |

Cost per Inmate

July 1, 2013- June 30, 2014

| | Daily | One Year |
|-------------------|--------------------------|--------------------------------|
| Males | \$88.29 | \$32,313.08 |
| Females | \$115.18 | \$42,040.74 |
| | | |
| | Daily | One Year |
| Maximum | Daily \$107.06 | One Year \$39,075.41 |
| Maximum Medium | | |

Division of Adult Institutions



Corrections at a Glance

November 2014

The Division of Adult Institutions protects the public through secure and humane treatment of inmates committed to its custody and affords inmates the opportunity to gain skills and insight into their criminal behavior that are needed to support a crime-free life upon release to the community

For further information, contact:

Wisconsin Department of Corrections 3099 East Washington Avenue Post Office Box 7925 Madison, Wisconsin 53707-7925

Phone: (608) 240-5104 Fax: (608) 240-3310 http://www.wi-doc.com