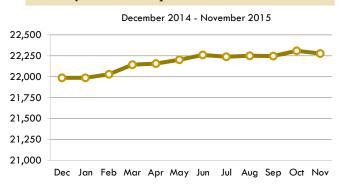
#### **End of Month Inmate Population**

#### November 2015

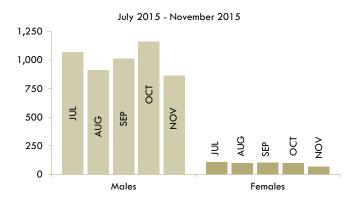
- 10 10 - 10 - 10 - 10	
Facility	Population
Maximum Security	
Columbia CI	828
Dodge Cl	1,623
Green Bay Cl	1,059
Taycheedah Cl	874
Waupun Cl	1,261
Wisconsin Secure Program Facility	416
Medium Security	
Fox Lake Cl	1,326
Jackson CI	980
Kettle Moraine Cl	1,176
Milwaukee Secure Detention Facility	407
New Lisbon Cl	1,037
Oshkosh Cl	2,067
Prairie Du Chien Cl	515
Racine CI	1,620
Racine Youthful Offender	446
Redgranite CI	1,018
Stanley CI	1,571
Wisconsin Resource Center	361
Minimum Security	
Chippewa Valley CTF	472
Oakhill Cl	673
Strutevant Transitional Facility	150
Correctional Centers male (14)	1,907
Correctional Centers female (3)	459
Contract Beds	31
Total Males	20,901
Total Females	1,376
Grand Total	22,277

<sup>\*</sup>includes 1 female inmate in DCI infirmary

## Monthly Inmate Population Trend



#### Admissions to Prison

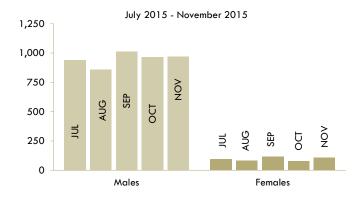


## Admissions by Type

#### November 2015

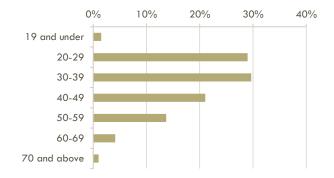
DCC Hold	35%
Revocation, No New Sentence	11%
New Sentence Only	24%
Revocation, New Sentence	28%
Alternative to Revocation	2%
Other	0%

#### Releases from Prison



#### Age

	Males	Females
Oldest Inmate	98	79
Youngest Inmate	15	16
Average Age	37.87	36.84



# Race and Ethnicity

	Males	Females
White	53%	70%
Black	42%	24%
American Indian/Alaskan Native	3%	6%
Asian or Pacific Islander	1%	1%
Ethnicity		
Hispanic or Latino	9%	3%

#### Mental Health

34% of Male inmates have a mental health condition. Of these \$8% have a serious condition  $\!\!^*$ 

76% of Female inmates have a mental health condition. Of these 37% have a serious condition\*

<sup>\*</sup>e.g. bipolar disorder, schizophrenia, personality disorder, severe depression

## **Inmate Programs and Activities**

Anger Management	Pre-Release
AODA	Recreation
Cognitive Intervention	Religious Programs
Community Service	Reentry Initiatives
Domestic Violence	Sex Offender Treatment
Parenting	Work Programs

70% of inmates have alcohol or drug abuse (AODA) treatment needs

# **Education Programs**

HSED/GED	English as a Second Language
Career & Technical Education	Special Education
Correspondence Courses	Title 1

#### **Education Enrollment**

	Current Enrollment
Academic	2,133
Career and Technical Education	468
Total	2,601

## Cost per Inmate

July 1, 2014- June 30, 2015

	Daily	One Year
Males	\$88.75	\$32,394.71
Females	\$108.83	\$39,724.00
	Daily	One Year
Maximum	<b>Daily</b> \$101.95	One Year \$37,212.89
Maximum Medium	•	

# Division of Adult Institutions



# Corrections at a Glance

#### November 2015

#### For further information, contact:

Wisconsin Department of Corrections 3099 East Washington Avenue Post Office Box 7925 Madison, Wisconsin 53707-7925

Phone: (608) 240-5104 Fax: (608) 240-3310 http://www.wi-doc.com The Division of Adult Institutions protects the public through secure and humane treatment of inmates committed to its custody and affords inmates the opportunity to gain skills and insight into their criminal behavior that are needed to support a crime-free life upon release to the community