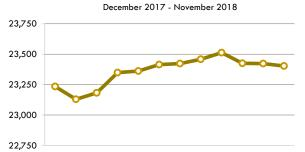
End of Month Inmate Population*

November 2018	
Facility	Population
Maximum Security	
Columbia Cl	795
Dodge Cl	1,612
Green Bay Cl	1,099
Taycheedah Cl	942
Waupun Cl	1,259
Wisconsin Secure Program Facility	478
Wisconsin Resource Center	418
Medium Security	
Fox Lake CI	1,349
Jackson Cl	989
Kettle Moraine Cl	1,185
Milwaukee Secure Detention Facility	490
New Lisbon Cl	1,044
Oshkosh Cl	2,034
Prairie Du Chien Cl	517
Racine Cl	1,672
Racine Youthful Offender CF	460
Redgranite Cl	1,027
Stanley Cl	1,580
Minimum Security	
Chippewa Valley CTF	504
Oakhill Cl	760
Strutevant Transitional Facility	145
Correctional Centers male (14)	2,016
Correctional Centers female (2)	535
Contract Beds	492
Total Males	21,882
Total Females	1,520
Grand Total	23,402

Monthly Inmate Population Trend



Dec Jan Feb Mar Apr May Jun Jul Aug Sep Oct Nov

Admissions to Prison



	Males	Females	
Oldest Inmate	94	79	
Youngest Inmate	16	17	
Average Age	38.41	36.75	
Category			
19 and under	332	19	
20-29	5,803	424	
30-39	6,909	567	
40-49	4,512	301	
50-59	2,970	165	
60-69	1,134	40	
70 and above	288	10	

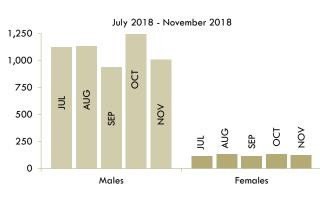
Race and Ethnicity

	Males	Females
White	52%	68%
Black	43%	23%
American Indian/Alaskan Native	4%	8%
Asian or Pacific Islander	1%	1%
Ethnicity		
Hispanic or Latino	8%	3%

Highest Grade Completed

	Males	Females
< 9th Grade	4%	3%
9th - 12th Grade no HSED	26%	22%
HSED/GED	46%	44%
Some Grad or Voc.	17%	23%
Associates, Bachelors, Masters, or PhD.	5%	7%
Unknown	2%	1%

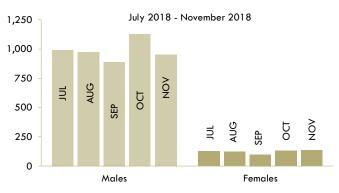
*As of the last Friday of each month



Releases by Type

Total Releases	1,085
Mandatory Release/Extended Supervision	61%
Released from DCC Hold	27%
Released from ATR	5%
Discharged from Sentence	4%
Paroled	3%

Releases from Prison



Mental Health

38% of Male inmates have a mental health condition. Of these \$8% have a serious condition*

84% of Female inmates have a mental health condition. Of these 29% have a serious condition*

*e.g. bipolar disorder, schizophrenia, personality disorder, severe depression

Education

	Awards This Month
HSED	35
GED	21
Total	56

Inmate Programs and Activities

Pre-Release
Recreation
Reentry Initiatives
Religious Programs
Sex Offender Treatment
Substance Use Disorder
Work Programs

Cost per Inmate

July 1, 2017 - June 30, 2018

	Daily	One Year
Males	\$89	\$32,450
Females	\$100	\$36,570
Facilities by Security Level	Daily	One Year
Facilities by Security Level Maximum	Daily \$108	One Year \$39,518

For further information, contact:

Wisconsin Department of Corrections 3099 East Washington Avenue Post Office Box 7925 Madison, Wisconsin 53707-7925

Phone: (608) 240-5104 Fax: (608) 240-3310 https://doc.wi.gov

Division of Adult Institutions



Corrections at a Glance

November 2018

The Division of Adult Institutions protects the public through secure and humane treatment of inmates committed to its custody and affords inmates the opportunity to gain skills and insight into their criminal behavior that are needed to support a crime-free life upon release to the community