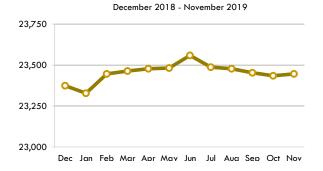
# End of Month Inmate Population\*

#### November 2019

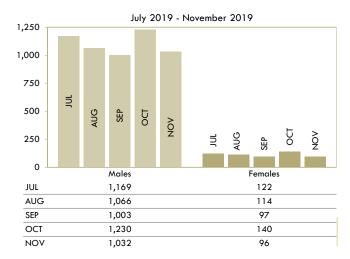
Facility	Population
Maximum Security	
Columbia CI	805
Dodge Cl	1,666
Green Bay Cl	1,059
Taycheedah CI	893
Waupun CI	1,261
Wisconsin Secure Program Facility	482
Wisconsin Resource Center	363
Medium Security	
Fox Lake CI	1,363
Jackson CI	1,003
Kettle Moraine Cl	1,187
Milwaukee Secure Detention Facility	452
New Lisbon CI	1,036
Oshkosh Cl	2,049
Prairie du Chien Cl	513
Racine CI	1,673
Racine Youthful Offender CF	460
Redgranite CI	1,017
Stanley Cl	1,591
Minimum Security	
Chippewa Valley CTF	498
Oakhill Cl	750
Sturtevant Transitional Facility	142
Correctional Centers male (14)	2,060
Correctional Centers female (2)	572
Contract Beds	551
Grand Total	23,446
Total Males	21,946
Total Females	1,500

# **Monthly Inmate Population Trend**

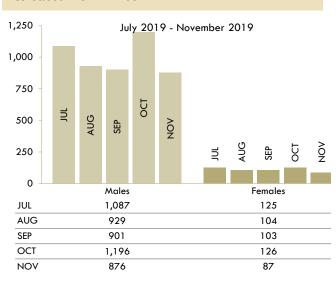


<sup>\*</sup>As of the last Friday of each month

# Admissions to Prison



# Releases from Prison



Total Releases	963
Mandatory Release/Extended Supervision	62%
Released from DCC Hold	27%
Released from ATR	4%
Discharged from Sentence	3%
Paroled	3%

# Age

	Males	Females
Oldest Inmate	95	80
Youngest Inmate	1 <i>7</i>	17
Average Age	38.8	36.9
Category		
19 and younger	285	13
20-29	5,607	400
30-39	6,980	579
40-49	4,573	287
50-59	2,947	172
60-69	1,246	43
70 and older	311	10

# Race and Ethnicity

	Males	Females
White	51%	69%
Black	43%	22%
American Indian/Alaskan Native	4%	8%
Asian or Pacific Islander	1%	1%
Ethnicity		
Hispanic or Latino	8%	3%

# **Highest Grade Completed**

	Males	Females
< 9th Grade	4%	3%
9th - 12th Grade no HSED	25%	22%
HSED/GED	46%	44%
Some Grad or Voc.	18%	22%
Associates, Bachelors, Masters, or PhD.	5%	8%
Unknown	1%	1%

## Mental Health

39% of Male inmates have a mental health condition.

Of these, 7% have a serious condition.\*

87% of Female inmates have a mental health condition.

Of these, 32% have a serious condition.\*

\*e.g. bipolar disorder, schizophrenia, personality disorder, severe depression

## Education

	Awards
HSED	25
GED	15
Total	40

# Inmate Programs and Activities

Adult Basic Education	Pre-Release
Anger Management	Recreation
Career Technical Education	Reentry Initiatives
Cognitive Behavioral Programs	Religious Programs
Community Service	Sex Offender Treatment
Domestic Violence	Substance Use Disorder
Parenting	Work Programs

## Cost per Inmate

#### July 1, 2018 - June 30, 2019

	Daily	One Year
Males	\$90	\$32,767
Females	\$103	\$37,743
Facilities by Security Level	Daily	One Year
Facilities by Security Level	<b>Daily</b> \$110	One Year \$40,175
, ,	•	

# Division of Adult Institutions



# Corrections at a Glance

### November 2019

#### For further information, contact:

Wisconsin Department of Corrections 3099 East Washington Avenue Post Office Box 7925 Madison, Wisconsin 53707-7925

Phone: (608) 240-5104 Fax: (608) 240-3310 https://doc.wi.gov The Division of Adult Institutions protects the public through secure and humane treatment of inmates committed to its custody and affords inmates the opportunity to gain skills and insight into their criminal behavior that are needed to support a crime-free life upon release to the community.