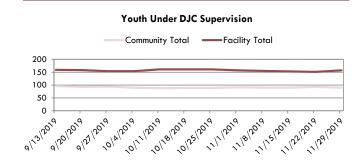
### Admissions

	Male	Female	Total
New Commitment (State)	8	2	10
Court order committing Youth to a juvenile correctional facility			
DJC Sanction/Hold	7	0	7
Transfer from DAI	0	0	0
County Sanction/Hold	1	2	3
Direct County Referral	0	0	0
Total	16	4	20

## Age

	15 and Younger	16	17	18	Over 18
Facility	<b>22.8</b> %	25.5%	<b>40.7</b> %	<b>6.6</b> %	4.4%
Male	22.7%	25.0%	39.9%	7.4%	5.0%
Female	23.8%	29.6%	46.6%	0.0%	0.0%
Community	2.3%	5.7%	16.0%	<b>20.5</b> %	55.5%
Male	2.6%	3.8%	15.2%	20.2%	58.2%
Female	0.0%	22.8%	22.6%	22.9%	31.7%

#### **Population Trends**

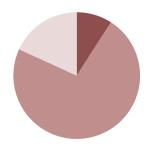


Community numbers include only those youth supervised by DJC upon release.

Facility numbers include both long term (commitments) and short term (sanctions & detention) placements at CLS, LHS, Grow, and MJTC.

## New Commitments by County and Type

■ Adult 9% ■ Juvenile 73% ■ SJO 18%



New commitments in November were from the following counties: Dane, Fond Du Lac, Milwaukee, Racine, Sheboygan

#### Releases

	Male	Female	Total
Transfer to Type 2	9	0	9
Expiration of Commitment	2	0	2
Release from a County Sanction/Hold	1	2	3
Release to County Supervision	2	1	3
Release to DAI	2	0	2
Terminated from Grow Program	0	0	0
Total	16	3	19

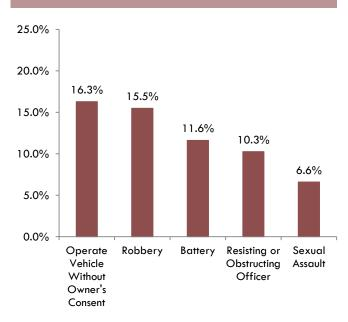
## Mental Health

100% of Female Youth at Copper Lake have a mental health condition\*. Of the total female population, 94% have a serious condition.

69% of Male Youth at Lincoln Hills have a mental health condition\*. Of the total male population, 20% have a serious condition.

\*e.g. personality disorder, severe depression

# Prominent Offenses for Youth in a Facility



# Race

	Asian/ Pacific	Diast	North American	W/L*L-	
	Islander	Black	Indian	White	Unknown
Facility	1.3%	65.3%	2.7%	30.7%	0.0%
Male	1.5%	69.2%	2.3%	27.0%	0.0%
Female	0.0%	35.3%	5.9%	58.8%	0.0%
Community	0.0%	<b>52.9</b> %	2.3%	<b>40.2</b> %	4.6%
Male	0.0%	52.7%	2.5%	41.0%	3.8%
Female	0.0%	55.0%	0.0%	33.5%	11.5%

## Youth by County of Commitment (as of 11/30/2019)

County	CLS	LHS	Total
Brown	0	9	9
Dane	1	12	13
Douglas	1	1	2
Fond Du Lac	1	0	1
Forest	1	0	1
Kenosha	0	10	10
Langlade	1	0	1
Marathon	1	2	3
Marinette	1	0	1
Menominee	0	1	1
Milwaukee	4	60	64
Oconto	0	1	1
Oneida	1	0	1
Outagamie	1	1	2
Ozaukee	1	1	2
Portage	1	4	5
Racine	0	2	2
Rock	0	2	2
Sheboygan	1	3	4
St. Croix	1	0	1
Walworth	0	1	1
Waukesha	1	0	1
Wood	0	1	1
Total	18	111	129

To select one county of commitment for the youth, a hierarchy of commitment types were developed:

Adult Prison, Serious Juvenile Offense, Juvenile, Tribal, Other State, and Adult Probation

### Grow Academy Sales

The Grow Academy is a residential correctional program consisting of an agriculturally based educational curriculum, community partnerships and cognitive behavioral treatment.

Grow Sales	
October-December 2018	\$1,586.50
January-March 2019	\$1,212.00
April-June 2019	\$2,294.74
July-September 2019	\$2,447.35

Education at CLS/LHS	July 2018 — June 20	

High School Achievements	LHS	CLS	Total
Credits Earned	467	57	524
Diplomas Awarded	2	0	2
Equivalency Diplomas Awarded	24	2	26

# Division of Juvenile Corrections



# Corrections at a Glance

#### November 2019

For further information, contact:

Wisconsin Department of Corrections 3099 East Washington Avenue Post Office Box 8930 Madison, Wisconsin 53708-8930 Phone: (608) 240-5900 Fax: (608) 240-3371

Brochure available online at: www.doc.wi.gov/Pages/DataResearch/DataAndReports We Believe In YOU!

Youth

Our organization

Uniting families and communities

DJC: Building hope to develop healthy youth, caring professionals, strong families, and safe communities.