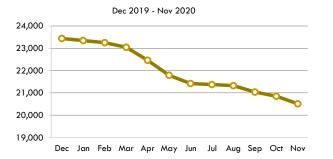
End of Month Persons in our Care Population*

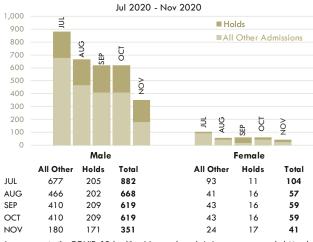
November 2020	
Facility	Population
Maximum Security	
Columbia Cl	756
Dodge Cl	1,473
Green Bay Cl	993
Taycheedah Cl	854
Waupun Cl	1,131
Wisconsin Secure Program Facility	453
Wisconsin Resource Center	345
Medium Security	
Fox Lake Cl	1,260
Jackson Cl	901
Kettle Moraine Cl	1,046
Milwaukee Secure Detention Facility	374
New Lisbon Cl	1,007
Oshkosh Cl	1,878
Prairie du Chien Cl	500
Racine Cl	1,552
Racine Youthful Offender CF	359
Redgranite Cl	949
Stanley Cl	1,461
Minimum Security	
Chippewa Valley CTF	337
Oakhill Cl	665
Sturtevant Transitional Facility	114
Correctional Centers male (14)	1,337
Correctional Centers female (2)	386
Contract Beds	383
Grand Total	20,514
Total Males	19,233
Total Females	1,281

Monthly Persons in our Care Population Trend



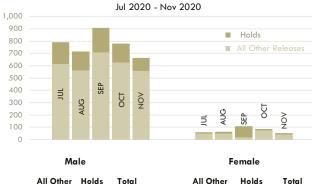


Admissions to Prison



In response to the COVID-19 health crisis, regular admissions were suspended March 23rd with admissions resuming on June 1st. Any non-hold admissions during this time started as holds and then were updated to reflect a revocation admission.

Releases from Prison



	All Other	Holds	Total	All Other	Holds	Total
JUL	613	178	791	50	11	61
AUG	562	152	714	50	14	64
SEP	709	197	906	90	17	107
OCT	624	156	780	73	14	87
NOV	559	105	664	39	12	51
SEP OCT	709 624	197 156	906 780	90 73	17 14	107 87

Total Releases	715
Mandatory Release/Extended Supervision	75%
Released from DCC Hold	16%
Released from ATR	0%
Discharged from Sentence	4%
Paroled	3%

Age

	Males	Females
Oldest Person in our Care	96	77
Youngest Person in our Care	18	18
Average Age	39	37
Category		
19 and younger	157	5
20-29	4,474	312
30-39	6,121	503
40-49	4,217	250
50-59	2,736	155
60-69	1,211	49
70 and older	305	8

Race and Ethnicity

	Males	Females
White	51%	68%
Black	44%	23%
American Indian/Alaskan Native	4%	8%
Asian or Pacific Islander	1%	1%
Ethnicity		
Hispanic or Latino	9%	5%

Highest Grade Completed

	Males	Females
< 9th Grade	4%	4%
9th - 12th Grade no HSED	25%	24%
HSED/GED	46%	40%
Some Grad or Voc.	18%	24%
Associates, Bachelors, Masters, or PhD.	6%	7%
Unknown	1%	1%

Mental Health

40% of Male Persons in Our Care have a mental health condition. Of these, 7% have a serious condition.*

90% of Female Persons in Our Care have a mental health condition. Of these, 37% have a serious condition.*

*e.g. bipolar disorder, schizophrenia, personality disorder, severe depression

Education

	Awards
HSED	18
GED	3
Total	21

Programs and Activities

Due Deleure
Pre-Release
Recreation
Reentry Initiatives
Religious Programs
iex Offender Treatment
Substance Use Disorder
Work Programs

Cost per Person

July 1, 2019 - June 30, 2020

	Daily	One Year
Males	\$98	\$35,735
Females	\$113	\$41,121
Facilities by Security Level	Daily	One Year
Facilities by Security Level Maximum	Daily \$122	One Year \$44,716

For further information, contact:

Wisconsin Department of Corrections 3099 East Washington Avenue Post Office Box 7925 Madison, Wisconsin 53707-7925

Phone: (608) 240-5104 Fax: (608) 240-3310 https://doc.wi.gov

Division of Adult Institutions



Corrections at a Glance

November 2020

The Division of Adult Institutions protects the public through secure and humane treatment of Persons in Our Cares committed to its custody and affords Persons in Our Cares the opportunity to gain skills and insight into their criminal behavior that are needed to support a crime-free life upon release to the community.