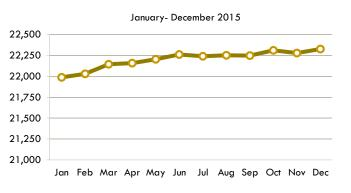
End of Month Inmate Population

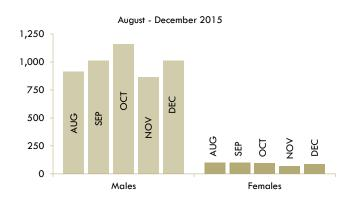
December 2015

Facility	Population
Maximum Security	
Columbia CI	826
Dodge CI	1,609
Green Bay Cl	1,050
Taycheedah Cl	862
Waupun Cl	1,263
Wisconsin Secure Program Facility	421
Medium Security	
Fox Lake CI	1,331
Jackson CI	987
Kettle Moraine Cl	1,1 <i>77</i>
Milwaukee Secure Detention Facility	445
New Lisbon CI	1,025
Oshkosh Cl	2,062
Prairie Du Chien Cl	515
Racine CI	1,624
Racine Youthful Offender	443
Redgranite CI	1,019
Stanley CI	1,568
Wisconsin Resource Center	360
Minimum Security	
Chippewa Valley CTF	467
Oakhill Cl	677
Strutevant Transitional Facility	147
Correctional Centers male (14)	1,931
Correctional Centers female (3)	466
Contract Beds	50
Total Males	20,953
Total Females	1,372
Grand Total	22,325

Monthly Inmate Population Trend



Admissions to Prison

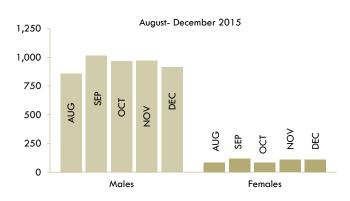


Admissions by Type

December 2015

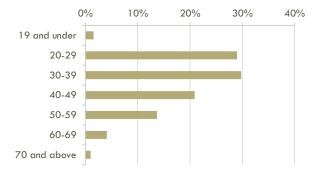
DCC Hold	34%
Revocation, No New Sentence	10%
New Sentence Only	21%
Revocation, New Sentence	27%
Alternative to Revocation	7%
Other	0%

Releases from Prison



Age

	Males	Females
Oldest Inmate	99	79
Youngest Inmate	15	16
Average Age	37.73	36.74



Race and Ethnicity

	Males	Females
White	53%	70%
Black	42%	24%
American Indian/Alaskan Native	3%	6%
Asian or Pacific Islander	1%	0%
Ethnicity		
Hispanic or Latino	9%	3%

Mental Health

34% of Male inmates have a mental health condition. Of these 8% have a serious condition*

81% of Female inmates have a mental health condition. Of these 29% have a serious condition*

*e.g. bipolar disorder, schizophrenia, personality disorder, severe depression

Inmate Programs and Activities

Anger Management	Pre-Release
AODA	Recreation
Cognitive Intervention	Religious Programs
Community Service	Reentry Initiatives
Domestic Violence	Sex Offender Treatment
Parenting	Work Programs

70% of inmates have alcohol or drug abuse (AODA) treatment needs

Education Programs

HSED/GED	English as a Second Language
Career & Technical Education	Special Education
Correspondence Courses	Title 1

Education Enrollment

	Current Enrollment
Academic	2,148
Career and Technical Education	498
Total	2,646

Cost per Inmate

July 1, 2014- June 30, 2015

	Daily	One Year
Males	\$88.75	\$32,394.71
Females	\$108.83	\$39,724.00
	Daily	One Year
Maximum	Daily \$101.95	One Year \$37,212.89
Maximum Medium	•	

Division of Adult Institutions



Corrections at a Glance

December 2015

For further information, contact:

Wisconsin Department of Corrections 3099 East Washington Avenue Post Office Box 7925 Madison, Wisconsin 53707-7925

Phone: (608) 240-5104 Fax: (608) 240-3310 http://www.wi-doc.com The Division of Adult Institutions protects the public through secure and humane treatment of inmates committed to its custody and affords inmates the opportunity to gain skills and insight into their criminal behavior that are needed to support a crime-free life upon release to the community