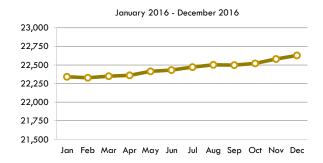
End of Month Inmate Population

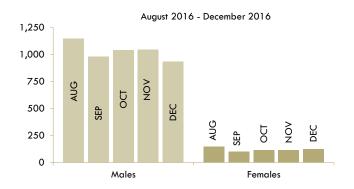
December 2016

Facility	Population
Maximum Security	
Columbia CI	830
Dodge CI	1,643
Green Bay Cl	1,087
Taycheedah Cl	842
Waupun CI	1,259
Wisconsin Secure Program Facility	442
Medium Security	
Fox Lake CI	1,350
Jackson CI	984
Kettle Moraine Cl	1,181
Milwaukee Secure Detention Facility	430
New Lisbon CI	1,028
Oshkosh CI	2,044
Prairie Du Chien Cl	514
Racine CI	1,671
Racine Youthful Offender CF	450
Redgranite CI	1,008
Stanley CI	1,573
Wisconsin Resource Center	361
Minimum Security	
Chippewa Valley CTF	471
Oakhill CI	698
Strutevant Transitional Facility	141
Correctional Centers male (14)	1,863
Correctional Centers female (2)	542
Contract Beds	217
Total Males	21,204
Total Females	1,425
Grand Total	22,629

Monthly Inmate Population Trend



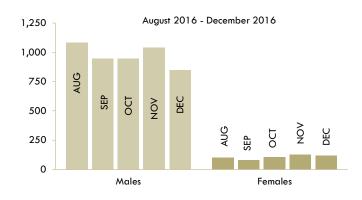
Admissions to Prison



Releases by Type

Total Releases	965
Mandatory Release/Extended Supervision	55%
Released from DCC Hold	32%
Released from ATR	7%
Discharged from Sentence	4%
Paroled	1%
Other	<1%

Releases from Prison



Age

				Males		Females
Olde	st Inmat	е		93		80
Youngest Inmate		Youngest Inmate 16			15	
Average Age		е	37.89			37.15
0%	6	10%	20%	30	1%	40%
19 and under						
20-29						
30-39						
40-49						
50-59						
60-69						
70 and above	ı					

Race and Ethnicity

	Males	Females
White	52%	71%
Black	43%	21%
American Indian/Alaskan Native	4%	7%
Asian or Pacific Islander	1%	1%
Ethnicity		
Hispanic or Latino	9%	3%

Highest Grade Completed

	Males	Females
< 9th Grade	4%	3%
9th - 12th Grade no HSED	26%	22%
HSED/GED	47%	45%
Some Grad or Voc.	16%	24%
Associates, Bachelors, Masters, or PhD.	5%	6%
Unknown	2%	2%

Mental Health

35% of Male inmates have a mental health condition. Of these 7% have a serious condition*

81% of Female inmates have a mental health condition. Of these 27% have a serious condition*

*e.g. bipolar disorder, schizophrenia, personality disorder, severe depression

Education Enrollment

	Current Enrollment
Academic	2,258
Career and Technical Education	535
Total	2,793

Inmate Programs and Activities

Anger Management	Pre-Release
AODA	Recreation
Cognitive Intervention	Religious Programs
Community Service	Reentry Initiatives
Domestic Violence	Sex Offender Treatment
Parenting	Work Programs

70% of inmates have alcohol or drug abuse (AODA) treatment needs

Cost per Inmate

July 1, 2015- June 30, 2016

	Daily	One Year
Males	\$87.42	\$31,908.45
Females	\$105.8 <i>7</i>	\$38,642.59
Male Facilities	Daily	One Year
Maximum	\$93.21	\$34,021.29
Medium	\$81.92	\$29,899.67
Minimum/Centers	\$86.84	\$31,696.39

Division of Adult Institutions



Corrections at a Glance

December 2016

For further information, contact:

Wisconsin Department of Corrections 3099 East Washington Avenue Post Office Box 7925 Madison, Wisconsin 53707-7925

Phone: (608) 240-5104 Fax: (608) 240-3310 https://doc.wi.gov The Division of Adult Institutions protects the public through secure and humane treatment of inmates committed to its custody and affords inmates the opportunity to gain skills and insight into their criminal behavior that are needed to support a crime-free life upon release to the community

State of Wisconsin Department of Corrections