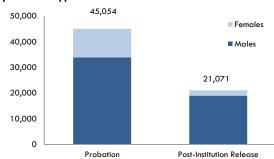
Community Corrections Population

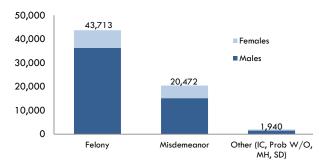
The total overall population as of June 30, 2017, was 66,125.

Supervision Type



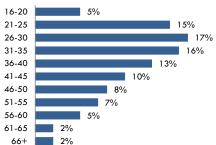
Post-Institution Release: Offenders on active community supervision after release from

Offense Severity



Other: Includes interstate compact, probation deferred, supervised release, and conditional release type offenders.

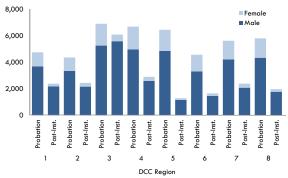
Age



Race & Ethnicity*

	Males	Females
White	68%	74%
Black	27%	19%
American Indian/Alaskan Native	4%	6%
Asian or Pacific Islander	1%	<1%
No Data/Unknown	<1%	<1%
*Hispanic or Latino Ethnicity	7%	3%

Offender Population By Region



Post-Institution Release (Post-Inst.): Offenders on active community supervision after release

Special Populations

Sex Offender Registry Program (SORP)

As of June 30, 2017

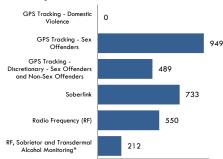
Sex Offender Registry Program (SORP) is responsible for monitoring and tracking individuals convicted of certain sex crimes. In addition, SORP provides information to promote community awareness and increase public safety.

Type of Conviction	# of Registrants
Total	24,697
Adult Conviction	23,649
Juvenile Adjudication or Minor	1,048
Supervision Status	# of Registrants
Total	24,697
Incarcerated	6,048
Not Incarcerated	18,649
Active Community Supervision	5,780
Terminated from Community Supervision	12,869

Offender Monitoring Population

As of June 30, 2017

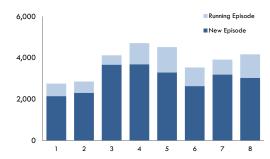
The DOC Electronic Monitoring Center provides centralized electronic monitoring services for offenders as an alternative to incarceration.



*Some of the older alcohol monitoring devices are being phased out and replaced by the newer Soberlink alcohol monitoring technology. Sober-link Cellular Devices use facial recognition technology to confirm the identity of the offender in each breath test and results are submitted real-time.

New Probation Case Count by Offender

The total count of offenders with probation cases that were ordered in fiscal year 2017 was 23,701. Of these, 19,684 offenders started new episodes of supervision with DCC. Of these, 10.689 offenders were new intakes to DOC.



Offender Risk Level and Criminogenic Needs

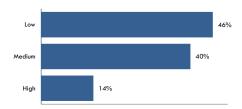
The offender risk level represents a calculated likelihood of the risk to re-offend and is used, in part, to determine how closely offenders are

Criminogenic needs are attributes of offenders that are directly linked to criminal behavior. Effective correctional treatment targets these dynamic criminogenic needs through interventions and case plans.

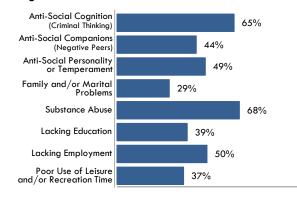
The following graphs show 21,059 total offenders on supervision who completed an intake assessment* between July 1, 2016, and June 30, 2017.

*COMPAS, a research-based risk assessment tool, is used to identify offenders' risk level and

Offender Risk Level



Criminogenic Needs



e of Wisconsin partment of Corrections

<u>a</u>

Programs and Education

Sometimes called Purchase of Offender Goods and Services (POGS), these funds are used to buy products or services for the benefit of offenders. Fiscal Year (FY) 2017:

Description	Amount	%
Residential Services Programs*	\$ 14,320,222	43.9%
Transitional Housing	\$ 4,928,489	15.1%
Sex Offender Program Services	\$ 2,457,933	7.5%
Emergency Housing	\$ 2,135,027	6.5%
Alcohol & Other Drug Abuse Services	\$ 1,926,826	5.9%
Day Report Centers	\$ 1,864,126	5.7%
Employment/Community Service &		
Vocational Programs	\$ 1,169,210	3.6%
Cognitive Intervention	\$ 1,014,815	3.1%
Domestic Violence Services	\$ 776,257	2.4%
County Jail Alternative to Revocation		
Programs	\$ 478,420	1.5%
Miscellaneous Offender Goods & Services	\$ 446,621	1.4%
Urinalysis Screening	\$ 406,126	1.2%
OWI Courts	\$ 386,863	1.2%
Goodwill Circles of Support	\$ 206,039	0.6%
Anger Management Services	\$ 49,253	0.2%
Wisconsin Tribal Community Reintegration		
Program (WTCRP)	\$ 48,125	0.2%
Total	\$ 32,614,352	100.0%

^{*}Residential Services Programs include Community and Residential Programs (CRP) and Half Way Housing (HWH).

Budget

Total amount of General Purpose Revenue (i.e. tax dollars) allocated to the Division as well as revenue earned (i.e. offender's supervision fees collected) to support operations.

Division of Community Corrections	General Purpose Revenue*	Program Revenue*	Total
FY2017 Budget	\$197.8 M	\$1 <i>5.7</i> M	\$213.5 M
Offender Daily Cost	\$8.15	\$0.37	\$8.51
Full Time Equivalency (Positions)	1,883.38	15.70	1,899.08

^{*} Individual amounts may not add up to totals due to rounding.

Payments Collected from Offenders

Court Obligations

Any payment ordered by a court in connection with a criminal case is collected by either the court itself or by the Department and reissued as statutorily required. Some payments are held until a payee can be identified. Other payments are used to cover administrative costs.

Type of Court Obligation	Amount
(July 1, 2016 - June 30, 2017)	Collected
Restitution	\$ 7,664,395
Court, Attorney Fees, Fines & Other Court Costs	\$ 4,648,509
Victim/Witness & DNA	\$ 2,573,308
Surcharge & General Funds	\$ 602,344
Total	\$ 15,488,556

Supervision Fee Payments

Offenders are required to make monthly payments while under supervision. These funds are used (in lieu of tax dollars) to fund the Division of Community Corrections.

Type of Payment		Amount
(July 1, 2016 - June 30, 2017)		Collected
Regular	\$	5,129,338
Monthly payments received from offenders		
Tax Refund Intercept	\$	2,766,772
Wisconsin tax refund and state lottery winning	gs	
(intercepted from offenders who did not pay the	mon	thly fee)
Total	\$	7,896,110

Division of Community Corrections



Corrections at a Glance

FY 2017

For further information, contact:

Wisconsin Department of Corrections 3099 East Washington Avenue Post Office Box 7925 Madison, Wisconsin 53707-7925

Phone: (608) 240-5300 Fax: (608) 240-3330

https://doc.wi.gov/Pages/Home.aspx

The Division of Community Corrections (DCC) enhances public safety through the management and reduction of offender risk by providing supervision and collaboration with community partners to assist offenders to change their behavior and repair the harm they have done.

Published Jan 2018