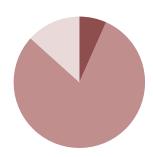
### Admissions

	Male	Female	Total		
New Commitment (State)	15	0	15		
Court order committing Youth to a juvenile correctional facility					
Change of Placement	3	1	4		
Youth returning to a facility without a new commitment					
DJC Sanction/Hold	2	0	2		
County Sanction/Hold	2	1	3		
Direct County Referral	2	0	2		
Transfer from DAI	1	0	1		
Total	25	2	27		

# New Commitments by County and Type

■ Adult 7% ■ Juvenile 80% ■ SJO 13%



New commitments in December were from the following counties: Brown, Dane, Kenosha, Milwaukee, Taylor, and Walworth

### Releases

	Male	Female	Total
Transfer to Type 2	7	0	7
Expiration of Commitment	1	0	1
Release from a County Sanction/Hold	4	1	5
Release to County Supervision	4	2	6
Grow Program Unsuccessful	1	0	1
Release to DAI	3	0	3
Total	20	3	23

## Age

	15 and Younger	16	17	18	Over 18
Facility	18.8%	31.2%	38.8%	4.7%	6.5%
Male	18.2%	29.2%	40.9%	5.2%	6.5%
Female	25.0%	50.0%	18.7%	0.0%	6.3%
Community	1.0%	7.9%	15.0%	18.6%	57.5%
Male	1.0%	8.5%	14.3%	20.0%	56.2%
Female	0.0%	0.0%	25.0%	0.0%	75.0%

### Race

	Asian/ Pacific		North American		
	Islander	Black	Indian	White	Unknown
Facility	0.6%	71.2%	2.9%	24.7%	0.6%
Male	0.7%	72.1%	1.9%	24.7%	0.6%
Female	0.0%	62.5%	12.5%	25.0%	0.0%
Community	0.0%	50.4%	2.7%	42.5%	4.4%
Male	0.0%	51.4%	2.9%	40.9%	4.8%
Female	0.0%	37.5%	0.0%	62.5%	0.0%

### Mental Health

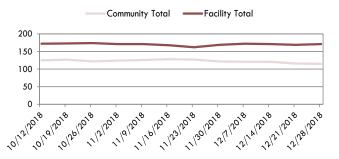
89% of Female Youth at Copper Lake have a mental health condition\*. Of the total female population, 67% have a serious condition.

74% of Male Youth at Lincoln Hills have a mental health condition\*. Of the total male population, 27% have a serious condition.

\*e.g. personality disorder, severe depression

## **Population Trends**

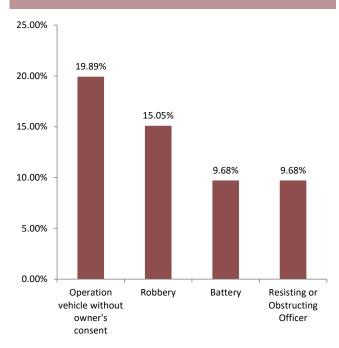
#### **Youth Under DJC Supervision**



Community numbers include only those youth supervised by DJC upon release.

Facility numbers include both long term (commitments) and short term (sanctions & detention) placements at CLS, LHS, Grow, and MJTC.

# Prominent Offenses for Youth in a Facility



## Youth by County of Commitment (as of 12/31/2018)

County	CLS	LHS	Total
Brown	0	9	9
Dane	3	9	12
Fond Du Lac	0	1	1
Kenosha	0	4	4
Manitowoc	0	1	1
Marinette	0	2	2
Milwaukee	6	81	87
Onedia	1	1	2
Outagamie	0	1	1
Ozaukee	1	0	1
Portage	0	1	1
Price	0	1	1
Racine	1	9	10
Rock	0	1	1
Shawano	2	0	2
Sheboygan	0	2	2
Taylor	0	1	1
Walworth	0	1	1
Waukesha	1	1	2
Wood	0	1	1
Total	15	127	142

To select one county of commitment for the youth, a hierarchy of commitment types was developed:

Adult Prison, Serious Juvenile Offense, Juvenile, Tribal, Other State, and Adult Probation

## **Grow Academy Sales**

The Grow Academy is a residential correctional program consisting of an agriculturally based educational curriculum, community partnerships and cognitive behavioral treatment.

2017-18 Grow Sales				
January-March 2018	\$1,165.25			
April-June 2018	\$2,228.80			
July-September 2018	\$3,138.25			
October-December 2018	\$1,586.50			

Division of Juvenile Corrections

## Education at CLS/LHS

Equivalency Diplomas Awarded

High School Achievements	LHS	CLS	Total
Credits Earned	248.75	38.5	287.25
Diplomas Awarded	1	1	2

July 2017 - June 2018

27



# Corrections at a Glance

December 2018

#### For further information, contact:

Wisconsin Department of Corrections 3099 East Washington Avenue Post Office Box 8930 Madison, Wisconsin 53708-8930

Phone: (608) 240-5900 Fax: (608) 240-3371

Brochure available online at: www.doc.wi.gov/Pages/DataResearch/DataAndReports We Believe In YOU!

Youth

Our organization

Uniting families and communities

DJC: Building hope to develop healthy youth, caring professionals, strong families, and safe communities.