### Admissions

	Male	Female	Total	
New Commitment (State) Court order committing Youth to a juy	8 0 8			
DJC Sanction/Hold	5	0	5	
County Sanction/Hold	2	3	5	
Direct County Referral	1	0	1	
Total	16	3	19	

### Age

Race

Facility

Female Community

Male

Male

Female

Asian/

Pacific

Islander

1.5%

1.7%

0.0%

0.0%

0.0%

0.0%

Black

64.0%

68.1%

35.3%

52.0%

51.6%

55.6%

	15 and Younger	16	17	18	Over 18
Facility	22.2%	<b>26.5</b> %	<b>39.6</b> %	<b>4.9</b> %	<b>6.8</b> %
Male	23.0%	25.4%	38.3%	5.5%	7.8%
Female	16.2%	34.7%	49.1%	0.0%	0.0%
Community	1.7%	5.3%	16.8%	<b>20.8</b> %	55.4%
Male	1.8%	3.9%	16.4%	21.7%	56.2%
Female	0.0%	20.0%	21.2%	11.3%	47.5%

North

American

Indian

2.2%

1.7%

5.9%

1.0%

1.1%

0.0%

White

32.3%

28.5%

58.8%

42.0%

42.9%

33.3%

Unknown 0.0%

0.0%

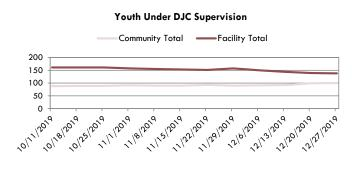
0.0%

5.0%

4.4%

11.1%

#### **Population Trends**

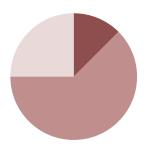


Community numbers include only those youth supervised by DJC upon release.

Facility numbers include both long term (commitments) and short term (sanctions & detention) placements at CLS, LHS, Grow, and MJTC.

## New Commitments by County and Type

#### ■ Adult 13% ■ Juvenile 63% ■ SJO 25%



New commitments in December were from the following counties: Fond Du Lac, Marathon, Marinette, Milwaukee, Outagamie

#### Releases

	Male	Female	Total
Transfer to Type 2	13	0	13
Expiration of Commitment	3	1	4
Release from a County Sanction/Hold	1	3	4
Release to County Supervision	9	0	9
Release to DAI	4	0	4
Release to Interstate Compact	1	0	1
Total	31	4	35

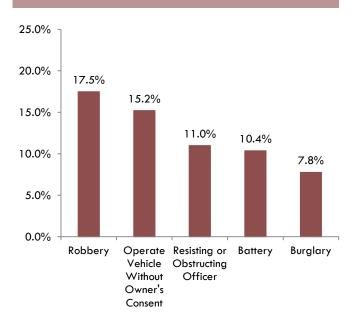
## Mental Health

100% of Female Youth at Copper Lake have a mental health condition\*. Of the total female population, 94% have a serious condition.

72% of Male Youth at Lincoln Hills have a mental health condition\*. Of the total male population, 18% have a serious condition.

\*e.g. personality disorder, severe depression

## Prominent Offenses for Youth in a Facility



### Youth by County of Commitment (as of 12/31/2019)

County	CLS	LHS	Total
Brown	0	7	7
Dane	1	8	9
Douglas	1	1	2
Fond Du Lac	1	1	2
Kenosha	0	8	8
Langlade	1	0	1
Marathon	1	3	4
Marinette	1	1	2
Menominee	0	1	1
Milwaukee	4	51	55
Oconto	0	1	1
Oneida	1	0	1
Outagamie	1	1	2
Ozaukee	1	1	2
Portage	1	3	4
Racine	0	1	1
Rock	0	1	1
Sheboygan	1	4	5
St. Croix	1	0	1
Waukesha	1	0	1
Wood	0	1	1
Total	17	94	111

### Grow Academy Sales

The Grow Academy is a residential correctional program consisting of an agriculturally based educational curriculum, community partnerships and cognitive behavioral treatment.

Grow Sales			
October-December 2018	\$1,586.50		
January-March 2019	\$1,212.00		
April-June 2019	\$2,294.74		
July-September 2019	\$2,447.35		

Education at CLS/LHS	July	July 2018 — June 2019		
High School Achievements	LHS	CLS	Total	
Credits Earned	467	57	524	
Diplomas Awarded	2	0	2	

2

26

24

# Division of Juvenile Corrections



# Corrections at a Glance

December 2019

To select one county of commitment for the youth, a hierarchy of commitment types were developed:

Adult Prison, Serious Juvenile Offense, Juvenile, Tribal, Other State, and Adult Probation

#### For further information, contact:

Equivalency Diplomas Awarded

Wisconsin Department of Corrections 3099 East Washington Avenue Post Office Box 8930 Madison, Wisconsin 53708-8930 Phone: (608) 240-5900 Fax: (608) 240-3371

Brochure available online at: www.doc.wi.gov/Pages/DataResearch/DataAndReports We Believe In YOU!

Youth

**O**ur organization

Uniting families and communities

DJC: Building hope to develop healthy youth, caring professionals, strong families, and safe communities.