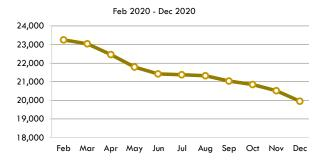
End of Month Persons in our Care Population*

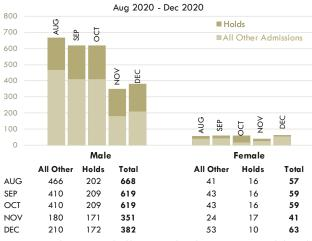
December 2020	
Facility	Population
Maximum Security	
Columbia Cl	743
Dodge Cl	1,337
Green Bay Cl	991
Taycheedah Cl	840
Waupun Cl	1,051
Wisconsin Secure Program Facility	439
Wisconsin Resource Center	349
Medium Security	
Fox Lake Cl	1,232
Jackson Cl	891
Kettle Moraine Cl	1,050
Milwaukee Secure Detention Facility	342
New Lisbon Cl	958
Oshkosh Cl	1,860
Prairie du Chien Cl	486
Racine Cl	1,510
Racine Youthful Offender CF	345
Redgranite Cl	937
Stanley Cl	1,407
Minimum Security	
Chippewa Valley CTF	352
Oakhill Cl	643
Sturtevant Transitional Facility	129
Correctional Centers male (14)	1,351
Correctional Centers female (2)	373
Contract Beds	339
Grand Total	19,955
Total Males	18,701
Total Females	1,254

Monthly Persons in our Care Population Trend



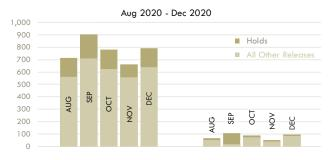
*As of the last Friday of each month

Admissions to Prison



In response to the COVID-19 health crisis, regular admissions were suspended March 23rd with admissions resuming on June 1st. Any non-hold admissions during this time started as holds and then were updated to reflect a revocation admission.

Releases from Prison



	Mo	ale		F	emale	
	All Other	Holds	Total	All Other	Holds	Total
AUG	562	152	714	50	14	64
SEP	709	197	906	90	17	107
OCT	624	156	780	73	14	87
NOV	559	105	664	39	12	51
DEC	639	154	793	85	10	95

Total Releases	888
Mandatory Release/Extended Supervision	73%
Released from DCC Hold	18%
Released from ATR	0%
Discharged from Sentence	3%
Paroled	3%

Age

	Males	Females
Oldest Person in our Care	97	77
Youngest Person in our Care	18	18
Average Age	39	37
Category		
19 and younger	146	4
20-29	4,315	303
30-39	5,993	493
40-49	4,163	246
50-59	2,696	151
60-69	1,204	45
70 and older	307	8

Race and Ethnicity

	Males	Females
White	51%	69%
Black	44%	22%
American Indian/Alaskan Native	4%	8%
Asian or Pacific Islander	1%	2%
Ethnicity		
Hispanic or Latino	9%	5%

Highest Grade Completed

	Males	Females
< 9th Grade	4%	4%
9th - 12th Grade no HSED	25%	24%
HSED/GED	46%	40%
Some Grad or Voc.	18%	24%
Associates, Bachelors, Masters, or PhD.	6%	7%
Unknown	1%	1%

Mental Health

40% of Male Persons in Our Care have a mental health condition. Of these, 7% have a serious condition.*

90% of Female Persons in Our Care have a mental health condition. Of these, 37% have a serious condition.*

*e.g. bipolar disorder, schizophrenia, personality disorder, severe depression

Education

	Awards
HSED	19
GED	10
Total	29

Programs and Activities

Pre-Release
Recreation
Reentry Initiatives
Religious Programs
Sex Offender Treatment
Substance Use Disorder
Work Programs

Cost per Person

July 1, 2019 - June 30, 2020

	Daily	One Year
Males	\$98	\$35,735
Females	\$113	\$41,121
Facilities by Security Level	Daily	One Year
Facilities by Security Level Maximum	Daily \$122	One Year \$44,716

For further information, contact:

Wisconsin Department of Corrections 3099 East Washington Avenue Post Office Box 7925 Madison, Wisconsin 53707-7925

Phone: (608) 240-5104 Fax: (608) 240-3310 https://doc.wi.gov

Division of Adult Institutions



Corrections at a Glance

December 2020

The Division of Adult Institutions protects the public through secure and humane treatment of Persons in Our Cares committed to its custody and affords Persons in Our Cares the opportunity to gain skills and insight into their criminal behavior that are needed to support a crime-free life upon release to the community.