JUVENILE CORRECTIONS STUDY COMMITTEE MEETING #5

JUVENILE CORRECTIONS POPULATION DATA – FOLLOW-UP

OCTOBER 1, 2018

Division of Juvenile Corrections (DJC) Visiting Overview

- Juvenile Correctional Facility (JCF) Population and Most Serious Offense
- JCF Population and Risk Scores

Division of Juvenile Corrections Visiting Overview

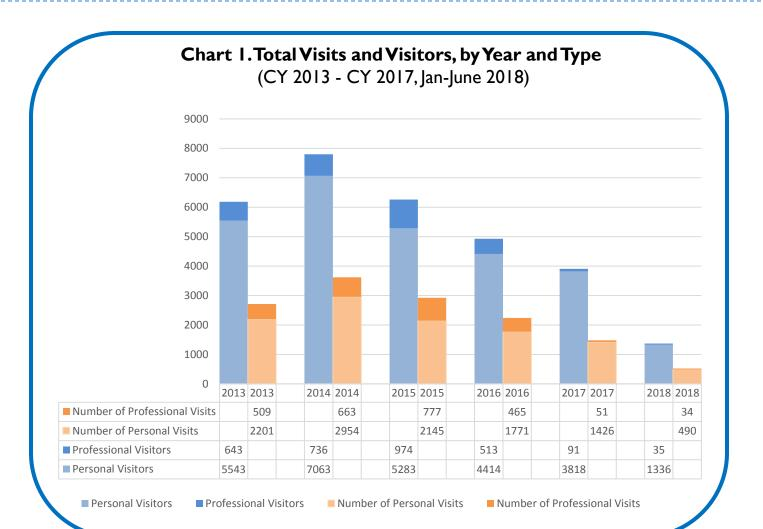


Table 1. Personal Visits per ADP (CY 2013 - CY 2018*)							
СҮ	Copper Lake School	Lincoln Hills School	Combined				
2013	7.3	9.2	9.0				
2014	10.4	10.7	10.7				
2015	9.5	8.0	8.2				
2016	10.5	8.9	9.1				
2017	8.6	8.3	8.3				
2018*	8.6	6.2	6.4				

* CY 2018 data including the Jan-June reporting period has been annualized for comparison.

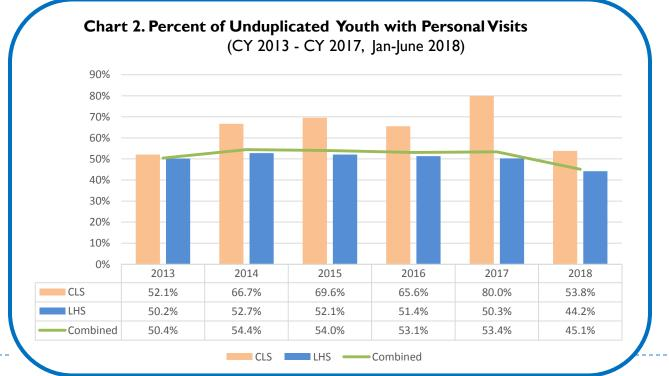


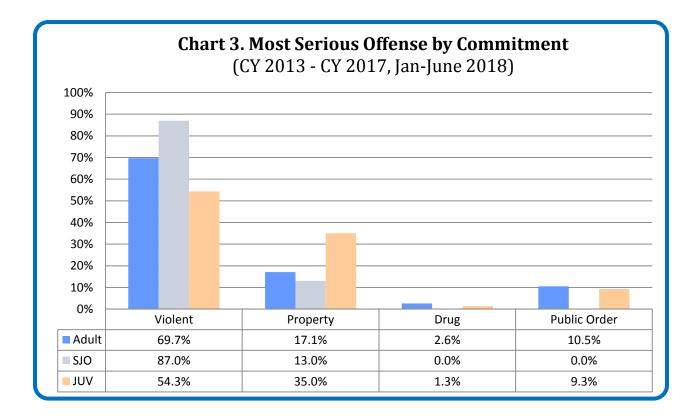
Table 2. General Bus Statistics (CY 2013 - CY 2017, Jan-June 2018)								
СҮ	Personal Visitors	Total Bus Visitors	% of Personal Visitors Using Bus	Total Bus Trips	Average Bus Visitors Per Trip	Bus Visitors Per ADP*		
2013	5,543	1,626	29.3%	52	31	6.6		
2014	7,063	1,541	21.8%	52	30	5.6		
2015	5,283	1,052	19.9%	55	19	4.0		
2016	4,414	975	22.1%	43	23	5.0		
2017	3,818	709	18.6%	51	14	4.2		
2018 (Jan-June)	1,336	265	19.8%	26	10	3.5		
Total	27,457	6,168	22.5%	279	22	NA		

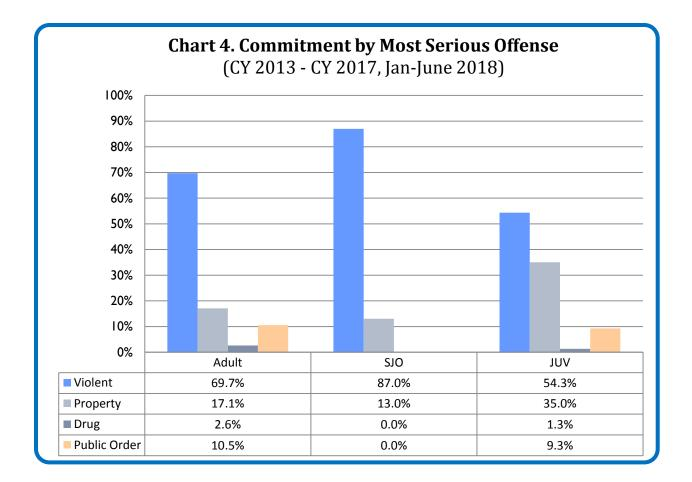
 \ast Bus Visitors per ADP for CY 2018 data including the Jan-June reporting period has been annualized for comparison.

JCF Population and Most Serious Offense

Association of State Correctional Administrators (ASCA) Offense Category Examples:

- Violent Crime: Robbery, battery, sexual assault, negligent manslaughter, and recklessly endangering safety.
- Property: Motor vehicle theft, burglary, stolen property (including receiving, transporting, possessing, concealing and selling stolen property), damage to property, arson, and other miscellaneous property crimes.
- **Drug Offense:** Drug trafficking, drug manufacturing, and drug possession.
- Other Public Order Offense: Weapons offenses (including unlawful sale, distribution, manufacture, alteration, transportation, possession or use of a deadly or dangerous weapon), resisting/obstructing officers, fleeing traffic officers, and non-violent sex offenses.





JCF Population and Risk Scores

Risk Assessment Overview:

- DJC currently uses the COMPAS Youth Version 2 (V2) to assess risk for youth that enter Type 1 facilities.
- The COMPASV2 assessment tool was implemented in late 2016 and is a revision of the COMPASYouthV1.
- "The Recidivism Risk V2 scale was developed to predict a new misdemeanor or felony offense arrest within one year of assessment in the community. "Northpoint, Inc.

